

# ENERGY EFFICIENCY:

Thanks to thermal properties and optimal sealing,

## DESIGN:

Three types of thresholds available, with the possibility to level floor levels up to 30 mm,

## FUNCTIONALITY:

No wear and tear during operation, 20-year warranty on magnetic components,

## VERSATILITY:

Solutions for single-leaf doors, opening inward and outward, made of wood, aluminum, and PVC, in new and renovated buildings,

#### **KEY PRODUCT CHARACTERISTICS**

## **TESTED PROPERTIES:**

- Soundproofing: Rsw up to 41 dB,
- Thermal transmittance coefficient: up to 1.52 W/m²K,
- Load capacity: 2500 N thresholds meet the strength requirements according to test report No. 2023-21-0010-B1 (surface area over 300 mm²),

## **HIGHLY RECOMMENDED FOR:**

- · New and existing buildings,
- Nursing homes, retirement homes.,
- Hospitals, clinics, medical centers.,
- Nurseries, preschools, homes for individuals with disabilities,
- Single and multi-family residential construction,

## **APPLICATION:**

- · For single-leaf doors,
- Both external and internal doors,



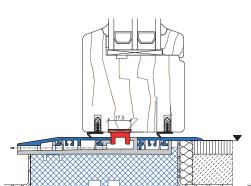
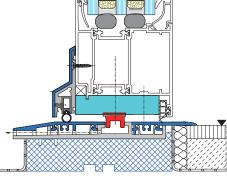
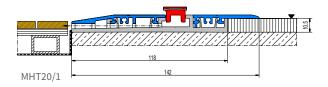


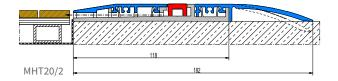
Fig. 1 - for wooden profiles






## **TYPES OF THRESHOLDS**







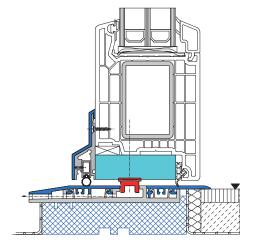


Fig. 3 - for PVC profiles

